

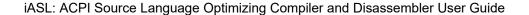
iASL: ACPI Source Language Optimizing Compiler and Disassembler

User Guide

iASL Overview and Compiler Operation

Revision 6.3

September 14, 2021





Information in this document is provided in connection with Intel® products. No license, express or implied, by estoppel or otherwise, to any intellectual property rights is granted by this document with the sole exceptions that a) you may republish an unmodified copy and b) code included in this document is licensed subject to Zero-Clause BSD open source license (OBSD). You may create software implementations based on this document and in compliance with the foregoing. No rights are granted to create modifications or derivatives of this document.

Except as provided in Intel's Terms and Conditions of Sale for such products, Intel assumes no liability whatsoever, and Intel disclaims any express or implied warranty, relating to sale and/or use of Intel products including liability or warranties relating to fitness for a particular purpose, merchantability, or infringement of any patent, copyright, or other intellectual property right. Intel products are not intended for use in medical, life saving, or life sustaining applications.

Intel may make changes to specifications and product descriptions at any time, without notice.

Designers must not rely on the absence or characteristics of any features or instructions marked "reserved" or "undefined." Intel reserves these for future definition and shall have no responsibility whatsoever for conflicts or incompatibilities arising from future changes to them.

The iASL compiler may contain design defects or errors known as errata which may cause the product to deviate from published specifications. Current characterized errata are available on request.

Copyright © 2000 - 2021 Intel Corporation

*Other brands and names are the property of their respective owners.



Contents

1	Introduction		6	
	1.1	Document Structure	7	
	1.2	Reference Documents	7	
	1.3	Document History	8	
	1.4	Definition of Terms		
2	Com	npiler/Disassembler Overview	10	
	2.1	Supported Execution Environments	10	
	2.2	ASL Compiler		
		2.2.1 Input Files		
		2.2.2 Output File Options		
	2.3	AML Disassembler		
		2.3.1 Input Files		
		2.3.2 Output		
	2.4	Data Table Compiler		
		2.4.1 Input Files		
	2.5	2.4.2 Output Data Table Disassembler		
	2.5	2.5.1 Input Files		
		2.5.1 Input riles		
	2.6	Template Generator		
3	Pren	processor	13	
•	3.1	Command Line Options		
	3.1	•		
	_	Integer Expressions		
	3.3	Supported Directives		
		3.3.1.1 #define		
		3.3.1.2 #undef		
		3.3.2 Conditional Compilation		
		3.3.2.1 #if		
		3.3.2.2 #ifdef		
		3.3.2.3 #ifndef		
		3.3.2.4 #else		
		3.3.2.5 #elif		
		3.3.3 Include Files		
		3.3.3.1 #include vs. ASL Include()		
		3.3.3.2 #include		
		3.3.3.3 #includebuffer	16	
	3.3.3.4 #line			
		3.3.4 Miscellaneous Directives		
		3.3.4.1 #error		
		3.3.4.2 #pragma		
_		S .		
4		-AML Subsystem		
	4.1	ASL Compiler		
		4.1.1 Support for Symbolic Operators and Expressions (ASL+)	18	



		4.1.1.1 Binary AML Considerations	
		4.1.1.2 AML Disassembler Notes	
		4.1.2 Built-in ASL Macros	
		4.1.3 Compiler Analysis Phases	21
		4.1.3.1 General ASL Syntax Analysis	21
		4.1.3.2 General Semantic Analysis	
		4.1.3.3 Control Method Semantic Analysis	2
		4.1.3.4 Control Method Invocation Analysis	Zz
		4.1.3.5 Predefined ACPI Names	
		4.1.3.6 Resource Descriptors	
		4.1.4.1 Named References	
		4.1.4.2 Integers	
		4.1.4.3 Constant Folding	20 22
	4.2	ASL-to-AML Disassembler	
	7.2	4.2.1 Multiple Table Disassembly	
		4.2.2 External Declarations	
		4.2.2.1 The External AML Opcode	
		4.2.2.2 Generation of ASL External() Statements	
	4.3	ASL to ASL+ Converter	
	4.0	4.3.1 Using the ASL/ASL+ Converter	
		4.3.2 Example: ASL/ASL+ Converter and Disassembler	
		4.3.3 Items currently not supported	
5	ACPI	I Data Table Subsystem	27
	5.1	Data Table Compiler	27
		5.1.1 Input Format	
		5.1.1.1 Ignored Fields/Comments	
		5.1.2 Data Table Definition Language	
		5.1.3 Input Example	30
		5.1.4 Data Types for User-Entered Fields	30
		5.1.4.1 Integers	30
		5.1.4.2 Integer Expressions	
		5.1.4.3 Flags	31
		5.1.4.4 Strings	31
		5.1.4.5 Buffers	32
		5.1.5 Fields Set Automatically	کن م
		5.1.6 Special Fields	کن کرد
	5.2	Data Table Disassembler	
	5.2	F 2.4 Frammle Output	عد
	5 0	5.2.1 Example Output	
	5.3	ACPI Table Template Generator	
3	Com	piler/Disassembler Operation	39
	6.1	Command Line Invocation	39
	6.2	Wildcard Support	
	6.3	Command Line Options	
	0.0	6.3.1 General Options	
		6.3.2 Help	
		6.3.3 Preprocessor	
		6.3.4 Errors, Warnings, and Remarks	
		6.3.5 AML Bytecode Generation	
		6.3.6 Listings	43
		6.3.7 Firmware Support – C Text Output	43
		6.3.8 Firmware Support – Assembler Text Output	





		6.3.9 Firmware Support – ASL Text Output	44
		6.3.10 Legacy-ASL to ASL+ Converter	
		6.3.11 Data Table Compiler	
		6.3.12 AML Disassembler	
		6.3.13 Compiler Debug Options	45
	6.4	Compiler Output Examples	46
		6.4.1 Input ASL	
		6.4.2 Output of -tc (make C hex table) Option	
		6.4.3 Output of -sc (make C source) Option	
		6.4.4 Output of –ic (make include file) Option	49
		6.4.5 Output of –I (Listing) Option	49
		6.4.6 Output of –Im (Hardware Mapfile) Option	
		6.4.7 Output of In (Namespace Listing) Option	51
	6.5	Using the Disassembler	
		6.5.1 Resolving External Control Methods	51
		6.5.1.1 Standard Disassembly	52
		6.5.1.2 Disassembly with –e option	
		6.5.1.3 Disassembly with both –e and –fe options	53
	6.6	Integration Into MS VC++ Environment	54
		6.6.1 Integration as a Custom Tool	54
		6.6.2 Integration into a Project Build	
7	Generating iASL from Source Code		56
	7.1	Required Tools	56
	7.2 Required Source Code		56



1 Introduction

The iASL compiler/disassembler is a fully-featured translator for the ACPI Source Language (ASL) and ACPI binary data tables. As part of the Intel ACPI Component Architecture, the Intel ASL compiler implements translation for the ACPI Source Language (ASL) to the ACPI Machine Language (AML). The disassembler feature will disassemble compiled AML code back to (near-original) ASL source code.

The major features of the iASL compiler include:

- Full support for the ACPI 5.1 Specification including ASL grammar elements and operators.
- Extensive compiler syntax and semantic error checking, especially in the area of control methods. This reduces the number of errors that are not discovered until the AML code is actually interpreted (i.e., the compile-time error checking reduces the number of run-time errors.)
- An integrated preprocessor provides C-compatible preprocessor directives and conditional compilation directives such as #define, #if, #ifdef, #else, etc.
- Multiple types of output files. Besides binary ACPI tables, output options include formatted listing files with intermixed source, several types of AML files, and error messages.
- Automatic detection and compilation of either ASL source code or ACPI data table source code.
- Portable code (ANSI C) and source code availability allows the compiler to be easily ported and run on multiple execution platforms.
- Support for integration with the Microsoft Visual C++ (or similar) development environments.
- Disassembly of all ACPI tables, including tables that contain AML (DSDT, SSDT) as well as ACPI "data" tables such as the FADT, MADT, SRAT, etc.
- Support for compilation of non-AML data tables such as the FADT, MADT, SRAT, etc.
- Support for ASL language extensions that support symbolic math/logical operators and expressions.



1.1 Document Structure

This document consists of these major sections:

<u>Introduction</u>: Contains a brief overview of the iASL compiler/disassembler, document structure, related reference documents, and definition of terms used throughout the document

<u>Compile/Disassembler Overview:</u> Compiler subsystems, inputs, outputs, and supported system environments.

ASL-AML Subsystem: Describes the ASL compiler and the AML disassembler.

ACPI Data Table Subsystem: Describes the Data Table compiler and the Data Table disassembler.

<u>Compiler/Disassembler Operation:</u> Guide for compiler options and general operation, including output examples.

<u>Generating iASL from Source Code</u>: Instructions for building the iASL compiler from the open-source package.

1.2 Reference Documents

ACPI documents are available at: http://uefi.org/specifications/

Advanced Configuration and Power Interface Specification, Revision 1.0, December 1, 1996 Advanced Configuration and Power Interface Specification, Revision 1.0a, July 1, 1998 Advanced Configuration and Power Interface Specification, Revision 1.0b, February 8, 1999 Advanced Configuration and Power Interface Specification, Revision 2.0, July 27, 2000 Advanced Configuration and Power Interface Specification, Revision 2.0a, March 32, 2002 Advanced Configuration and Power Interface Specification, Revision 2.0b, October 11, 2002 Advanced Configuration and Power Interface Specification, Revision 2.0c, August 23, 2003 Advanced Configuration and Power Interface Specification, Revision 3.0, September 2, 2004 Advanced Configuration and Power Interface Specification, Revision 3.0a, December 30, 2005 Advanced Configuration and Power Interface Specification, Revision 3.0b, October 10, 2006 Advanced Configuration and Power Interface Specification, Revision 4.0, June 16, 2009 Advanced Configuration and Power Interface Specification, Revision 4.0a, April 5, 2010 Advanced Configuration and Power Interface Specification, Revision 5.0, December, 6, 2011 Advanced Configuration and Power Interface Specification, Revision 5.0a, November, 13, 2013 Advanced Configuration and Power Interface Specification, Revision 5.1, July 2014 Advanced Configuration and Power Interface Specification, Revision 6.0, April 2015 Advanced Configuration and Power Interface Specification, Revision 6.1, January 2016



ACPICA documents are available at: https://www.acpica.org/documentation/

ACPI Component Architecture User Guide and Programmer Reference iASL: ACPI Source Language Optimizing Compiler and Disassembler User Guide

ACPICA and iASL source code is available at: https://www.acpica.org/downloads/

iASL Windows binaries are available at: https://www.acpica.org/downloads/binary-tools

1.3 Document History

May 2012: Add preprocessor support.

June 2012: Update command line options and descriptions.

January 2013: Add –in flag to ignore ASL/AML NoOp operators/opcodes.

August 2013: Add –fe option for the disassembler.

December 2013: Add –ve option to display compilation errors only, no warnings or remarks.

September 2014: Add –lm option to generate a hardware mapfile.

November 2014: Add support for C-style math/logical operators and expressions. Added new debug option to prune ASL namespace hierarchy tree.

May 2015: Add the #includebuffer preprocessor directive.

May 2016: Add support for ASL-to-ASL+ converter.



1.4 Definition of Terms

<u>ACPI:</u> Advanced Configuration and Power Interface. An open standard for device configuration and power management.

<u>ACPICA:</u> ACPI Component Architecture. An open-source implementation of ACPI that is hosted on many different operating systems.

<u>ACPI Data Table</u>: Any ACPI table that does not contain AML byte code but is instead simply a structure of static packed binary data. In practice, any ACPI table other than DSDTs or SSDTs.

<u>ACPI Table</u>: Generic reference to any of the ACPI-related tables (both AML and Data Tables) that are presented by the BIOS for consumption by the host operating system.

<u>AML</u>: ACPI Machine Language. A byte code language to be executed by an ACPI/AML interpreter within the host operating system. Created by translation of ASL code via an ASL compiler. Defined by the ACPI specification.

<u>ASL:</u> ACPI Source Language. A higher level language that corresponds to the low level AML byte code language. ASL source code is translated into AML byte code by an ASL compiler. Defined by the ACPI specification

Binary ACPI Table: An ACPI table that contains either raw AML byte code, or a packed ACPI Data Table

<u>Data Table Language:</u> A simple language developed to describe the individual fields within an ACPI Data Table. It is used by both the compiler and disassembler portions of the iASL Data Table Subsystem.

<u>Disassembler:</u> In the ACPI context, a tool that will either convert AML byte code back to the original ASL code, or will convert an ACPI Data Table into a format that is human-readable.

<u>Hex Table:</u> A table containing data that is in a format suitable for translation via an Assembler, C compiler, or ASL compiler.



2 Compiler/Disassembler Overview

The iASL compiler/disassembler consists of several distinct subsystems, as described below:

- An integrated C-like preprocessor
- An ASL-to-AML compiler that translates ASL code (ACPI Source Language) to AML byte code (ACPI Machine Language).
- An ACPI Data Table compiler that translates Data Table definitions to binary ACPI tables.
 An ACPI Data Table is any ACPI table that contains only data, not AML byte code.
 Examples include the FADT, MADT, SRAT, etc.
- An AML-to-ASL disassembler that translates compiled AML byte code back to the (nearly) original ASL source code. This disassembler is used on tables like the DSDT and SSDT.
- An ACPI Data Table disassembler that formats binary ACPI data tables into a readable format. The output of this disassembler can be compiled with the ACPI data table compiler.
- An ACPI table template generator that will emit examples of all known ACPI tables, in a
 format similar to the output of the data table disassembler. The output files from the template
 generator are intended to be used as the basis or starting point for the development of actual
 ACPI tables.

2.1 Supported Execution Environments

iASL runs on multiple platforms as a 32-bit or 64-bit application.

Portable code – requires only ANSI C and a compiler generation package such as Bison/Flex or Yacc/Lex.

Error and warning messages are compatible with Microsoft Visual C++, allowing for integration of the compiler into the development environment to simplify project building and debug.

The iASL source code is distributed with the compiler binaries under the ACPICA source license.

2.2 ASL Compiler

2.2.1 Input Files

Existing ACPI ASL source files are fully supported. Enhanced compiler error checking will often uncover unknown problems in these files.

All ACPI 5.0 ASL additions and new ACPI tables are supported. The compiler fully supports ACPI 5.0.

2.2.2 Output File Options

• Preprocessed source code file



- AML binary output file
- AML code in C source code form for inclusion into a BIOS project
- AML code in x86 assembly code form for inclusion into a BIOS project
- AML Hex Table output file in either C, ASL, or x86 assembly code as a table initialization statement.
- Listing file with source file line number, source statements, and intermixed generated AML code. Include files named in the original source ASL file are expanded within the listing file
- Namespace output file shows the ACPI namespace that corresponds to the input ASL file (and all include files.)
- Debug parse trace output file gives a trace of the parser and namespace during the compile. Used to debug problems in the compiler, or to help add new compiler features.

2.3 AML Disassembler

The AML Disassembler has the capability of reverse translating any binary AML table back to nearly the original ASL code. These are typically DSDTs and SSDTs. It can also disassemble and format all other known non-AML data tables.

2.3.1 Input Files

The AML Disassembler accepts binary ACPI tables that contain valid AML code. These tables are the DSDT and any SSDTs.

These files may be obtained via the acpidump/acpixtract utilities, or some other host-specific tools.

2.3.2 Output

The output is disassembled (or de-compiled) ASL code. The file extension used for these output files is .DSL, meaning "disassembled ASL". As opposed to original ASL source code files which typically have the extension .ASL.

2.4 Data Table Compiler

The Data Table compiler is used to compile the "non-ASL/AML" ACPI tables such as the FADT, MADT, SRAT, etc. These tables are not compiled to AML byte code, but are compiled to simple binary data, usually with the standard ACPI table header (signature, length, checksum, etc.)

The intent of the Data Table Compiler is to simplify the generation of the many non-ASL ACPI data tables and to make the generation process less error-prone. The Data Table Compiler knows the required format for each recognized ACPI table, as well as the exact size and allowable values for each field within the tables.



2.4.1 Input Files

The Data Table compiler accepts as input files that are in the same or simplified format as the files emitted by the data table disassembler. An existing ACPI binary data table may be disassembled, modified, and then recompiled.

Also, the ACPI table template generator may be used to generate template ACPI data tables that can in turn be used for the basis for additional table development. This would be the preferred starting point for ACPI table development, since the ACPI table templates contain a valid example of each table header, table section, and table sub-table as applicable.

2.4.2 Output

- Binary output file
- Hex Table output file in either C, ASL, or x86 assembly code as a table initialization statement for inclusion into a BIOS project.

2.5 Data Table Disassembler

This second part of the disassembler package will extract all data from a binary ACPI "data table" and format it into human readable form. The format of this output is compatible with the Data Table Compiler, meaning that such ACPI tables may be easily disassembled, modified, and recompiled.

2.5.1 Input Files

The Data Table Disassembler accepts binary ACPI tables that do not contain AML code. These tables include the FADT, MADT, SRAT, etc.

2.5.2 Output

The output is a disassembled and formatted ACPI table in human-readable format. The file extension used for these files is also .DSL, for consistency with the AML disassembler.

2.6 Template Generator

The iASL Template Generator can be used to create ACPI tables from templates that are stored within the iASL image. These templates can be used as a starting point for the development of any ACPI table known to the compiler.



3 Preprocessor

iASL contains an integrated preprocessor that is compatible with most C preprocessors, and implements a large subset of the standard C preprocessor directives

3.1 Command Line Options

These iASL command line options directly affect the operation of the preprocessor:

```
-D <symbol> Define symbol for preprocessor use
-li Create preprocessed output file (*.i)
-P Preprocess only and create preprocessor output file (*.i)
-Pn Disable preprocessor
```

3.2 Integer Expressions

Expressions are supported in all fields that require an integer value.

Supported operators (Standard C meanings, in precedence order):

```
Logical NOT
        Bitwise ones compliment (NOT)
        Multiply
        Divide
%
        Modulo
        Add
        Subtract
<<
        Shift left
>>
        Shift right
        Less than
        Greater than
       Less than or equal
       Greater than or equal
        Equal
!=
       Not Equal
       Bitwise AND
&
       bitwise Exclusive OR
        Bitwise OR
&&
       Logical AND
```

3.3 Supported Directives

The following directives are supported:

Logical OR

```
#define
#elif
#else
#endif
```



```
#error
#if
#ifdef
#ifndef
#include
#includeBuffer
#line
#pragma
#undef
#warning
```

3.3.1 Text Substitution and Macros

3.3.1.1 #define

Note: At this time, only text substitution #defines are supported. Full macros (with arguments) are not supported.

Usage:

#define name text to substitute

Every instance of "name" is replaced by "text to substitue".

3.3.1.2 #undef

Usage:

#undef symbol

Removes a previously defined symbol, either from a #define or from the -D command line option.

3.3.2 Conditional Compilation

3.3.2.1 #if -

Usage:

#if expression

Conditionally compile a block of text. The block is included in the compilation if the expression evaluates to a non-zero value. The standard C operators (+,-,/,*,==, etc.) may be used within the expression.

3.3.2.2 #ifdef

Usage:

#ifdef symbol

Conditionally compile a block of text. The block is included in the compilation if the symbol is defined, either from a #define or from the –D command line option.



3.3.2.3 #ifndef

Usage:

#ifndef symbol

Conditionally compile a block of text. The block is included in the compilation if the symbol is *not* defined (opposite from #ifdef.)

3.3.2.4 #else

Usage:

#else

Conditionally compile a block of text. The block is included in the compilation if the result of a previous #if, #ifdef, #ifndef, or #elif was false.

3.3.2.5 #elif

Usage:

#elif expression

Combines #else and #if to conditionally compile a block of text.

3.3.2.6 #endif

Usage:

#endif

Indicates the completion of a #if...#else block.

3.3.3 Include Files

3.3.3.1 #include vs. ASL Include()

The #include is a preprocessor directive. The included file can contain additional preprocessor directives.

The ASL Include() operator includes a file during compile time, after the preprocessor has run. Therefore, it cannot contain any preprocessor directives.

3.3.3.2 #include

Usage:

#include "filename"

#include <filename>



Include an additional file for compilation. This file is subject to processing by the preprocessor, unlike the Include() ASL operator, which is only invoked after the preprocessor has completed operation.

3.3.3.3 #includebuffer

Usage:

#includebuffer "binary filename" BufferName

#includebuffer

 filename> BufferName

Where *BufferName* is a standard ACPI NamePath. An ACPI buffer object is created with this name and the named object can be created anywhere within the ACPI namespace.

This directive allows for the inclusion of binary data into an ASL file. The binary data is converted into the ASL declaration of an ACPI Buffer object with the binary data as the buffer initialization data.

Since #includebuffer is not a standard C or ASL preprocessor directive, the directive can be bypassed during this early preprocessing via the __IASL __ predefined name:

```
#ifdef __IASL__
#includebuffer ...
#endif
```

3.3.3.4 #line

Usage:

#line value

Changes the internal line number that is used for compiler error and warning messages.

3.3.4 Miscellaneous Directives

3.3.4.1 #error

Usage:

#error error message

Generates a compiler error.

3.3.4.2 #pragma

Usage:

#pragma operator

Only "#pragma message" is supported at this time.

#pragma message "message".

Emits the message.





3.3.4.3 #warning

Usage:

#warning warning_message

Generates a compiler warning.



4 ASL-AML Subsystem

This subsystem consists of tools to compile ASL source code to AML byte code, and disassemble AML byte code back to the original ASL code.

4.1 ASL Compiler

The iASL compiler fully supports ACPI 5.1. The ASL and AML languages are defined within the ACPI specification.

4.1.1 Support for Symbolic Operators and Expressions (ASL+)

As an extension to the ASL language, iASL implements support for symbolic (C-style) operators for math and logical expressions. This can greatly simplify ASL code as well as improve readability and maintainability. These language extensions can exist concurrently with all legacy ASL code and expressions. ASL with these language extensions is called ASL+.

The symbolic extensions are 100% compatible with existing AML interpreters, since no new AML opcodes are created. To implement the extensions, the iASL compiler transforms the symbolic expressions into the legacy ASL/AML equivalents at compile time.

Full symbolic expressions are supported, along with the standard C precedence and associativity rules.

Full disassembler support for the symbolic expressions is provided, and creates a migration path for existing ASL code via the disassembly process.

Below is the full list of the currently supported symbolic operators with examples to follow.

Legacy ASL Equivalent ASL+ Syntax // Math operators z = x + yAdd (X, Y, Z) Subtract (X, Y, Z) z = x - yz = x * yMultiply (X, Y, Z) z = x / yDivide (X, Y, , Z) Z = X % YMod (X, Y, Z) $z = x \ll y$ ShiftLeft (X, Y, Z) $z = x \gg y$ ShiftRight (X, Y, Z) z = x & yAnd (X, Y, Z) $z = x \mid y$ Or (X, Y, Z) $z = x ^ y$ Xor (X, Y, Z) z = xNot (X, Z) X++ Increment (X) x--Decrement (X)



```
// Logical operators
(X == Y)
                 LEqual (X, Y)
(X != Y)
                 LNotEqual (X, Y)
(X < Y)
                LLess (X, Y)
(X > Y)
                LGreater (X, Y)
(X \le Y)
                LLessEqual (X, Y)
(X \ge Y)
                LGreaterEqual (X, Y)
(X && Y)
                 LAnd (X, Y)
(X | | Y)
                 LOr (X, Y)
(!X)
                 LNot (X)
    // Compound assignment operations
X = Y
                 Store (Y, X)
X += Y
                Add (X, Y, X)
X -= Y
                Subtract (X, Y, X)
X *= Y
                Multiply (X, Y, X)
x /= y
                Divide (X, Y, , X)
X %= Y
                Mod (X, Y, X)
X <<= Y
                ShiftLeft (X, Y, X)
X >>= Y
                ShiftRight (X, Y, X)
X &= Y
                And (X, Y, X)
X \mid = Y
                Or (X, Y, X)
                Xor (X, Y, X)
Y -> X
```

Examples:



4.1.1.1 Binary AML Considerations

Typically, the iASL compiler will produce identical AML code for both symbolic expressions and the equivalent legacy ASL code.

For example, consider these two sematically identical statements:

```
Add (Local0, ShiftLeft (Temp, 3), Local1)

Local1 = Local0 + (Temp << 3)
```

Both of these statements compile to the identical AML code, as shown in the listing below:

```
Add (Local0, ShiftLeft (Temp, 3), Local1)
     11:
0000003A:
         72 60 .....
                                    \Pi_{\gamma} \wedge \Pi
0000003C: 79 54 45 4D 50 0A 03 00
                                    "yTEMP..."
00000044: 61 .....
                                    "a"
     13:
                 Local1 = Local0 + (Temp << 3)
                                    \Pi_{\gamma} \simeq \Pi
00000045: 72 60 ......
00000047: 79 54 45 4D 50 0A 03 00
                                    "yTEMP..."
0000004F: 61 .....
                                    "a"
```

4.1.1.2 AML Disassembler Notes

The AML disassembler by default produces ASL+ code with symbolic operators and expressions. In fact, this is the quickest way to convert existing (legacy) ASL code to the ASL+ language.

In general, a disassemble/recompile sequence will produce AML code that is identical to the original AML code. However, there are some cases where this is not true and the AML code becomes optimized during the process. For example:

This code will disassemble to equivalent ASL+ and and then recompile to slightly different AML:

```
14: Local1 = TEMP * 5

00000050: 77 54 45 4D 50 0A 05 61 "wTEMP..a"
```

As shown above, the disassembly/recompile process has optimized the original statement to this legacy ASL equivalent:

```
18: Multiply (TEMP, 5, Local1)
00000062: 77 54 45 4D 50 0A 05 61 "wTEMP..a"
```



4.1.2 Built-in ASL Macros

The iASL compiler implements several macros that are not part of the ACPI specification, but have been implemented for convenience. These macros are similar to their C equivalents:

```
__FILE__ - Returns the current input (source) filename.
__PATH__ - Returns the current full pathname of the input (source) file.
__LINE__ - Returns the current line number within the input (source) file.
__DATE__ - Returns the current date and time.
__IASL__ - Always defined for the iASL compiler. Can be used to differentiate between ASL compilers and/or other preprocessors such as a C preprocessor.
```

Example:

4.1.3 Compiler Analysis Phases

4.1.3.1 General ASL Syntax Analysis

Enhanced ASL syntax checking. Multiple errors and warnings are reported in one compile – the compiler recovers to the next ASL statement upon detection of a syntax error.

Constants larger than the target data size are flagged as errors. For example, if the target data type is a BYTE, the compiler will reject any constants larger than 0xFF (255). The same error checking is performed for WORD and DWORD constants.

4.1.3.2 General Semantic Analysis

All named references to objects are checked for validity. All names (both full ACPI Namepaths and 4-character Namesegs) must refer to valid declared objects.



All Fields created within Operation Regions and Buffers are checked for out-of-bounds offset and length. The minimum access width specified for the field is used when performing this check to ensure that the field can be properly accessed.

4.1.3.3 Control Method Semantic Analysis

Method local variables are checked for initialization before use. All locals (LOCAL0 – LOCAL7) must be initialized before use. This prevents fatal run-time errors for uninitialized ASL arguments.

Method arguments are checked for validity. For example, a control method defined with 1 argument can't use ARG4. Again, this prevents fatal run-time errors for uninitialized ASL arguments.

Control method execution paths are analyzed to determine if all return statements are of the same type — to ensure that either all return statements return a value, or all do not. This includes an analysis to determine if execution can possibly fall through to the default implicit return (which does not return a value) at the end of the method. A warning is issued if some method control paths return a value and others do not

4.1.3.4 Control Method Invocation Analysis

All control method invocations (method calls) are checked for the correct number of arguments in all cases, regardless of whether the method is invoked with argument parentheses or not (e.g. both ABCD). Prevents run-time errors caused by non-existent arguments.

All control methods and invocations are checked to ensure that if a return value is expected and used by the method caller, the target method actually returns a value.

4.1.3.5 Predefined ACPI Names

For all ACPI reserved control methods (such as _STA, _TMP, etc.), both the number of arguments and return types (whether the method must return a value or not) are checked. This prevents missing operand run-time errors that may not be detected until after the product is shipped.

Predefined names that are defined with arguments or return no value must be implemented as control methods and are flagged if they are not. Predefined names that may be implemented as static objects via the ASL Name() operator are typechecked.

Reserved names (all names that begin with an underscore are reserved) that are not currently defined by ACPI are flagged with a warning.

4.1.3.6 Resource Descriptors

Validation of values for Resource Descriptors is performed wherever possible.

Address Descriptors: Values for AddressMin, AddressMax, Length, and Granularity are validated:

AddressMax must be greater than or equal to AddressMin

Length must be less than or equal to (Max-Min+1)

If Granularity is non-zero, it must be a power-of-two minus one.

The IsMinFixed and IsMaxFixed parameters are validated against the values given for the AddressMin, AddressMax, Length, and Granularity. This implements the rules given in Table 6-179 of the ACPI 5.0 specification.



4.1.4 Compiler Optimizations

The compiler implements several optimizations whose primary intent is to reduce the size of the resulting AML output.

4.1.4.1 Named References

Namepaths within the ASL can often be optimized to shorter strings than specified by the ASL programmer. For example, a full pathname can be optimized to a single 4-character ACPI name if the final name in the path is within the local scope or is along the upward search path to the root from the local scope. In addition, the carat (^) operator can often be used to optimize Namepaths.

4.1.4.2 Integers

Certain integers can be optimized to single-byte AML opcodes. These are: 0, 1, and -1. The opcodes used are Zero, One, and Ones. All other integers are described in AML code using the smallest representation necessary – either Byte, Word, DWord, or QWord.

4.1.4.3 Constant Folding

All expressions that can be evaluated at compile-time rather than run time are executed and reduced to the simplified value. The ASL operators that are supported in this manner are the Type3, Type4, and Type5 operators defined in the ACPI specification.

The iASL compiler contains the ACPICA AML interpreter which is used to evaluate these expressions at compile time.

4.2 ASL-to-AML Disassembler

The AML disassembler is used to regenerate the original ASL code from a binary ACPI AML table. Tables that contain AML are typically the DSDT and any SSDTs.

The disassembler is invoked by using the –d option of iASL.

Because the AML contains all of the original symbols from the ASL, the AML byte code of a binary ACPI table can be disassembled back to nearly the original ASL code with only a few caveats.

4.2.1 Multiple Table Disassembly

There is a known difficulty in disassembling control method invocations for methods that are external to the table being disassembled. This is because there is often insufficient information within the AML to properly disassemble these method invocations.

Therefore, whenever possible, all DSDTs and SSDTs for a given machine should be disassembled together using the –da or –e option. If all SSDTs are included this way, the necessary information will be available to fully and correctly disassemble the target table.



For example, to disassemble the DSDT on a machine with multiple SSDTs:

```
$ iasl -essdt1.dat,ssdt2.dat,ssdt3.dat -d dsdt.dat
Intel ACPI Component Architecture
AML Disassembler version 20100528 [May 28 2010]
Copyright (c) 2000 - 2010 Intel Corporation
Supports ACPI Specification Revision 5.0
Loading Acpi table from file DSDT.dat
Acpi table [DSDT] successfully installed and loaded
Loading Acpi table from file ssdt1.dat
Acpi table [SSDT] successfully installed and loaded Pass 1 parse of [SSDT]
Pass 2 parse of [SSDT]
Loading Acpi table from file ssdt2.dat
Acpi table [SSDT] successfully installed and loaded Pass 1 parse of [SSDT]
Pass 2 parse of [SSDT]
Loading Acpi table from file ssdt3.dat
Acpi table [SSDT] successfully installed and loaded
Pass 1 parse of [SSDT]
Pass 2 parse of [SSDT]
Pass 1 parse of
                  [DSDT
Pass 2 parse of [DSDT]
Parsing Deferred Opcodes (Methods/Buffers/Packages/Regions)
Parsing completed
Disassembly completed, written to "DSDT.dsl"
```

4.2.2 External Declarations

During disassembly, any ACPI names that cannot be found or resolved within the table under disassembly are added to a list of externals that are emitted at the start of the table definition block, as shown below:

```
DefinitionBlock ("DSDT.aml", "DSDT", 1, "INTEL ", "EXAMPLE", 0x06040000)
{
    External (Z003)
    External (\ SB .PCI0.LNKH)
```

If the object type that is associated with the name can be resolved during the disassembly, this type is emitted with the external statement also:

```
External (PETE, IntObj)
External (HDOS, MethodObj) // 0 Arguments
External (ECST, MethodObj) // 1 Arguments
External (PSEN, FieldUnitObj)
External (C7EN, FieldUnitObj)
External (\_PR_.CPU1, DeviceObj)
External (\_PR_.CPU0, DeviceObj)
```

4.2.2.1 The External AML Opcode

In ACPI 6.1, a new AML opcode (0x15) was defined to allow the compiler to insert external declarations within the AML code itself. This allows the disassembler to easily and deterministically construct the original External() statements in the source ASL code.



4.2.2.2 Generation of ASL External() Statements

There are two ways that external declarations can be emitted by the disassembler: external opcodes within the AML and ACPI names that cannot be found within the table. External opcodes encode names that should be declared as external named objects. This facilitates disassembly of external control method objects because the external opcode contains the object's type as well as the number of parameters for external control methods. These externals are emitted at the start of the table definition block shown below:

However, not all AML contain external opcodes. During disassembly, any ACPI names that cannot be found or resolved within the table under disassembly are added to a list of externals that are emitted at the start of the table definition block, as shown above.

4.3 ASL to ASL+ Converter

Legacy ASL (also known as ASL) does not support symbolic operators such as arithmetic and logical operators. This often results in code that looks cluttered and therefore difficult to read and maintain. The ASL/ASL+ Converter can be used to translate legacy ASL to ASL+ by compiling and disassembling an input ASL file while retaining comments. Since ASL+ has support for symbolic operators, the ASL/ASL+ Converter can be used to increase redability and maintainability.

4.3.1 Using the ASL/ASL+ Converter

To run the converter, use the -ca flag along with a targetASL filename.

iasl -ca ssdt.asl

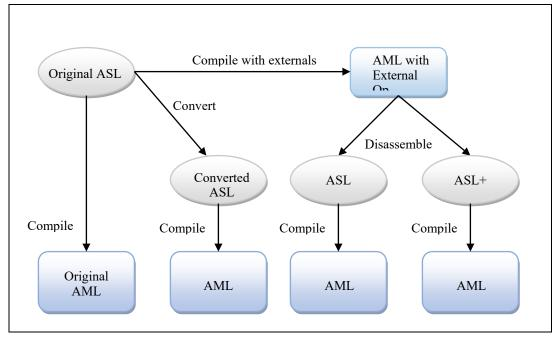
This produces translated dsl files for ssdt.asl as well as all files that sstd.asl includes via the ASL include. A sample file is located at acpica/tests/misc/converterSample.asl

4.3.2 Example: ASL/ASL+ Converter and Disassembler

AML files resulting from compiling the converted file should be an exact binary match as a normally compiled ASL file. This is true for files that have been compiled with externals in place, disassembled with externals, and recompiled. Figure 1 illustrates a portion of the ASL test suite architecture that exercise the ideas described above. Note that all AML files generated from this process should all have matching binary comparisons.



Figure 1. ASL Test Suite Architecture



4.3.3 Items currently not supported

The following ASL constructs are currently not supported within the ASL/ASL+ converter:

- 1. Pre-processor directives such as #include and macros are not supported.
- 2. Comments within buffer and resource template declarations will not be kept.
- 3. Using the –f option in conjunction with –ca does not guarantee a correct conversion.



5 ACPI Data Table Subsystem

This subsystem consists of tools to compile ACPI Data Tables such as the FADT, MADT, SRAT, etc., to binary ACPI tables, and to disassemble binary ACPI data tables to formatted and structured tables in the data table language.

5.1 Data Table Compiler

The iASL Data Table Compiler is intended to compile ACPI data tables (FADT, MADT, etc) to binary data, to be integrated into a BIOS project.

Data Tables are described in a simple language that is directly compatible with the output of the data table disassembler. The two goals for this language are simplicity and compatibility with the disassembler.

Data Table input files are automatically detected and differentiated from ASL files, therefore no special iASL option is required to invoke the data table compiler.

The default output is a binary ACPI data table. Use one of the iASL options -ta, -tc, or -ts, in order to create the binary output in an ASCII hex table that is suitable for direct inclusion into a BIOS project.

On some host operating systems, the iASL data table disassembler and compiler may be used to disassemble a data table, modify it, then recompile it to a binary file that can be used to override the original table. This override support depends upon features supported by the host operating system. This feature would be useful, for example, to repair invalid or incorrect values in an important table such as the FADT.

5.1.1 Input Format

The format of the input file is a series of fields, each of which represents a field in the target ACPI table. Each field is comprised of a field name and a field value, separated by a colon. The fields must appear in the exact order in which they are defined for the target ACPI table.

```
<FieldName> : <Field Value>
<FieldName> : <Field Value>
.
.
.
<FieldName> : <Field Value>
```

Both slash-asterisk and slash-slash comments are supported. Blank lines are ignored.

The language itself is defined in the next section. The Field Names (AcpiTableFieldName) that are available for any given ACPI table can be obtained from the template file generated by the iASL Template Generator:



5.1.1.1 Ignored Fields/Comments

Comments can be either traditional /* .. */ style or // style.

Additional fields that are ignored (and are essentially comments) are fields surrounded by brackets – [..]. This allows automatic compatibility with the output of the AML disassembler.

5.1.2 Data Table Definition Language

```
//
// Root Term
DataTable :=
       FieldList
// Field Terms
FieldList :=
       Field |
       <Field FieldList>
Field :=
       <FieldDefinition OptionalFieldComment> |
       CommentField
FieldDefinition :=
       // Fields for predefined (known) ACPI tables
       <OptionalFieldName ':' FieldValue> |
       // Generic data types (used for custom or undefined ACPI tables)
                                                         // 8-bit unsigned integer
// 16-bit unsigned integer
       < 'BTMIU' >
                      \:' IntegerExpression> |
                     ':' IntegerExpression> |
       < 'UINT16'
                     ':' IntegerExpression> |
':' IntegerExpression> |
                                                         // 24-bit unsigned integer
// 32-bit unsigned integer
       < \UINT24'
       < 'UINT32'
                                                         // 32-Dit unsigned integer
// 40-bit unsigned integer
// 48-bit unsigned integer
// 56-bit unsigned integer
// 64-bit unsigned integer
       < \UINT40'
                      ':' IntegerExpression> |
                     ':' IntegerExpression>
       < \UINT48'
                      ':' IntegerExpression> |
':' IntegerExpression> |
       < \UINT56'
       < \UINT64'
                                                         // Quoted ASCII string
// Quoted ASCII string -> Unicode string
// Raw buffer of 8-bit unsigned integers
// In GUID format
                      ':' String>
       <'String'
                     \':' String>
       <`Unicode'
                     ':' ByteConstList>
':' Guid>
       <'Buffer'
       < 'GUTD'
       <'Label'
                      ':' Label>
                                                          // ASCII label - unquoted string
OptionalFieldName :=
       Nothing |
       AsciiCharList
                                                          // Optional field name/description
FieldValue :=
       IntegerExpression | String | Buffer | Flags | Label
OptionalFieldComment :=
       Nothing |
<'[' AsciiCharList ']'>
CommentField :=
       <'//' AsciiCharList NewLine>
<'/*' AsciiCharList '*/'>
<'[' AsciiCharList ']'>
// Data Expressions
IntegerExpression :=
       Integer |
       <IntegerExpression IntegerOperator IntegerExpression> |
       <'(' IntegerExpression ')'>
```



iASL: ACPI Source Language Optimizing Compiler and Disassembler User Guide

```
//
// Operators below are shown in precedence order. The meanings and precedence rules
// are the same as the C language. Parentheses have precedence over
// all operators.
\+' | \-' | \<' | \>' |
\!=' | \&' | \^' | \|' |
//
// Data Types
String :=
     <\"' AsciiCharList \"'>
Buffer :=
     ByteConstList
Guid :=
      <DWordConst '-' WordConst '-' WordConst '-' Const48>
Label :=
     AsciiCharList
// Data Terms
Integer :=
     ByteConst | WordConst | Const24 | DWordConst | Const40 | Const48 | Const56 |
     QWordConst | LabelReference
LabelReference :=
     <`$' Label>
Flags :=
     OneBit | TwoBits
ByteConstList :=
      ByteConst |
      <Byte Const ' ' ByteConstList>
AsciiCharList :=
      Nothing |
      PrintableAsciiChar |
      <PrintableAsciiChar AsciiCharList>
// Terminals
ByteConst :=
      0x00-0xFF
WordConst :=
     0x0000 - 0xFFFF
      0x000000 - 0xFFFFFF
DWordConst :=
      0x00000000 - 0xFFFFFFF
Const40 :=
      0x0000000000 - 0xFFFFFFFFF
Const48 :=
      0x00000000000 - 0xffffffffff
Const56 :=
     0x0000000000000 - 0xFFFFFFFFFFFFF
QWordConst:
     0x000000000000000 - 0xFFFFFFFFFFFFFF
OneBit := 0 - 1
TwoBits := 0 - 3
PrintableAsciiChar :=
     0x20 - 0x7E
NewLine :=
'\n'
```



5.1.3 Input Example

Input is similar to the output of the Data Table disassembler. The example below shows a portion of input describing a FADT.

```
Intel ACPI Component Architecture
* iASL Compiler/Disassembler version 20100528
* Template for [FACP] ACPI Table
  Format: [ByteLength] FieldName: HexFieldValue
[004]
                               Signature : "FACP" // Fixed ACPI Description Table
[004]
                            Table Length: 000000F4
[001]
                                Revision: 04
[001]
                                Checksum : 4E
                                  Oem ID : "INTEL "
[006]
                            Oem Table ID : "TEMPLATE"
18001
                            Oem Revision: 00000000
[004]
                         Asl Compiler ID : "INTL"
[004]
                   Asl Compiler Revision: 20100528
[004]
[004]
                            FACS Address: 00000001
```

Each valid, non-comment line in the input file represents a field within the target ACPI table. The value in brackets (e.g., "[004]") is the required length (in bytes) of the field described on the line. It is essentially a comment and is not required; this value is created by the iASL template generator for reference purposes only.

5.1.4 Data Types for User-Entered Fields

The following data types are supported:

5.1.4.1 Integers

All integers in ACPI are unsigned. Four major types of unsigned integers are supported by the compiler: *Bytes*, *Words*, *DWords* and *QWords*. In addition, for special cases, there are some odd sized integers such as 24-bit and 56-bit. The actual required width of an integer is defined by the ACPI table. If an integer is specified that is numerically larger than the width of the target field within the input source, an error is issued by the compiler. Integers are expected by the data table compiler to be entered in hexadecimal with no "hex" prefix.

Examples:

```
[001] Revision: 04 // Byte (8-bit) [002] C2 Latency: 0000 // Word (16-bit) [004] DSDT Address: 00000001 // DWord (32-bit) [008] Address: 00000000000000 // QWord (64-bit)
```

Length of non-power-of-two examples:

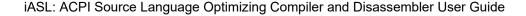
```
[003] Reserved: 000000 // 24 bits
[007] Capabilities: 00000000000 // 56 bits
```

5.1.4.2 Integer Expressions

Expressions are supported in all fields that require an integer value.

Supported operators (Standard C meanings, in precedence order):

! Logical NOT





```
Bitwise ones compliment (NOT)
*
        Multiply
        Divide
%
        Modulo
+
        Add
        Subtract
<<
        Shift left
>>
        Shift right
        Less than
<
>
        Greater than
        Less than or equal
<=
>=
        Greater than or equal
        Equal
!=
        Not Equal
&
        Bitwise AND
        bitwise Exclusive OR
        Bitwise OR
&&
        Logical AND
Logical OR
```

Examples:

```
[001] Revision: 04 * 4 // Byte (8-bit)
[002] C2 Latency: 0032 + 8 // Word (16-bit)
[004] DSDT Address: 00000001 // DWord (32-bit)
[008] Address: 000000000000000 // QWord (64-bit)
```

5.1.4.3 Flags

Many ACPI tables contain flag fields. For these fields, only the individual flag bits need to be specified to the compiler. The individual bits are aggregated into a single integer of the proper size by the compiler.

Examples:

```
[002] Flags (decoded below) : 0005
Polarity : 1
Trigger Mode : 1
```

In this example, only the Polarity and Trigger Mode fields need to be specified to the compiler (as either zero or one). The compiler then creates the final 16-bit Flags field for the ACPI table.

5.1.4.4 Strings

Strings must always be surrounded by quotes. The actual string that is generated by the compiler may or may not be null-terminated, depending on the table definition in the ACPI specification. For example, the *OEM ID* and *OEM Table ID* in the common ACPI table header (shown above) are fixed at six and eight characters, respectively. They are not necessarily null terminated. Most other strings, however, are of variable-length and are automatically null terminated by the compiler. If a string is specified that is too long for a fixed-length string field, an error is issued. String lengths are specified in the definition for each relevant ACPI table.

Escape sequences within a quoted string are not allowed. The backslash character '\' refers to the root of the ACPI namespace.

Examples:

```
[008] Oem Table ID : "TEMPLATE" // Fixed length
```



```
[006] Processor UID String: "\CPUO" // Variable length
```

5.1.4.5 Buffers

A buffer is typically used whenever the required binary data is larger than a QWord, or the data does not fit exactly into one of the standard integer widths. Examples include UUIDs and byte data defined by the SLIT table.

Examples:

```
// SLIT entry

[032] Locality 0: 0A 10 16 17 18 19 1A 1B 1C 1D 1E 1F 20 21 22 23 \ 04 25 26 27 28 29 2A 2B 2C 2D 2E 2F 30 31 32 33

// DMAR entry

[002] PCI Path: 1F 07
```

Each hexadecimal byte should be entered separately, separated by a space. Additional lines may be specified with the continuation character ('\').

5.1.5 Fields Set Automatically

There are several types of ACPI table fields that are set automatically by the compiler. This simplifies the process of ACPI table development by relieving the programmer from these tasks.

<u>Checksums:</u> All ACPI table checksums are computed and inserted automatically. This includes the main checksum that appears in the standard ACPI table header, as well as any additional checksum fields such as the extended checksum that appears in the ACPI 2.0 RSDP.

<u>Table Lengths:</u> All ACPI table lengths are computed and inserted automatically. This includes the master table length that appears in the common ACPI table header, and the length of any internal subtables as applicable.

Examples:

```
[004] Table Length: 000000F4

[001] Subtable Type: 08 <Platform Interrupt Sources>
Length: 10

[001] Subtable Type: 01 <Memory Affinity>
Length: 28
```

<u>Flags:</u> As described in the previous section, individual flags are aggregated automatically by the compiler and inserted into the ACPI table as the correctly sized and valued integer.

<u>Compiler IDs:</u> The data table compiler automatically inserts the ID and current revision for iASL into the common ACPI table header for each table during compilation.

5.1.6 Special Fields

Reserved Fields: All fields that are declared as *Reserved* by the table definition within the ACPI (or other) specification should be set to zero.



Table Revision: This field in the common ACPI table header is often very important and defines the structure of the remaining table. The developer should take care to ensure that this value is correct and current. This field is not set automatically.

The iASL table template generator emits tables with a *TableRevision* that is the latest known value.

Table Signature: There are several table signatures within ACPI that are either different from the table name, or have unusual length:

```
FADT - signature is "FACP".
MADT - signature is "APIC".
RSDP - signature is "RSD PTR " (with trailing space)
```

5.1.7 **Generic Fields / Generic Data Types**

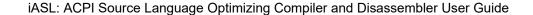
The following "generic" data types/field names are provided to support tables like the UEFI, which mostly consist of platform-defined data.

UINT8	Generates an 8-bit unsigned integer
UINT16	Generates a 16-bit unsigned integer
UINT24	Generates a 24-bit unsigned integer
UINT32	Generates a 32-bit unsigned integer
UINT40	Generates a 40-bit unsigned integer
UINT48	Generates a 48-bit unsigned integer
UINT56	Generates a 56-bit unsigned integer
UINT64	Generates a 64-bit unsigned integer
String	Generates a null-terminated ASCII string (ASCIIZ)
Unicode	Generates a null terminated Unicode (UTF-16) string
Buffer	Generates a buffer of 8-bit unsigned integers
GUID	Generates an encoded GUID in a 16-byte buffer
Label	Generates a Label at the current location (offset) within the table. This label can be referenced within integer expressions by prepending the label with a '\$' sign.

Examples:

```
Label : StartRecord
    UINT8 : 11
   UINT16 : $EndRecord - $StartRecord // Record length
   UINT24 : 112233
   UINT32 : 11223344
   UINT56: 11223344556677
   UINT64: 1122334455667788
   String: "This is a string"
DevicePath : "\PciRoot(0)\Pci(0x1f,1)\Usb(0,0)"
  Unicode: "This string will be encoded to Unicode"
   Buffer : AA 01 32 4C 77
     GUID: 11223344-5566-7788-99aa-bbccddeeff00
    Label : EndRecord
```

Example UEFI table with generic data types:





```
* Intel ACPI Component Architecture
 * iASL Compiler/Disassembler version 20101209-32 [Jan 6 2011]

* Copyright (c) 2000 - 2011 Intel Corporation
* Template for [UEFI] ACPI Table
* Format: [ByteLength] FieldName : HexFieldValue
                                  Signature : "UEFI"
                                                            /* UEFI Boot Optimization Table */
[004]
                               Table Length: 00000036
[004]
[001]
                                   Revision: 01
[001]
                                    Checksum : 9B
                                      Oem ID : "INTEL "
[006]
                               Oem Table ID : "TEMPLATE"
[800]
                               Oem Revision: 0000001
[004]
                 Asl Compiler ID : "INTL"
Asl Compiler Revision : 20100528
[004]
[004]
                          UUID Identifier : 03020100-0504-0706-0809-0A0B0C0D0E0F
Data Offset : 0000
[016]
[002]
                                      Label : StartRecord
UINT8 : ab
UINT16 : $EndRecord - $StartRecord // length
UINT24 : 123456
                                      UINT32 : 01020304
UINT56 : 11223344556677
                                      UINT64: 0102030405060708
                                 String : "This is a string"
DevicePath : "\PCIO\ABCD"
                                     Unicode : "Unicode String"
                                      Buffer : 41 42 43 44 45 String : ""
                                         GUID: 03020100-0504-0706-0809-0A0B0C0D0E0F
                                       Label : EndRecord
```



5.2 Data Table Disassembler

The Data Table Disassembler will disassemble and format any ACPI data table (non-AML table) that is supported. The current set of ACPI Data Tables that are supported by the Data Table disassembler and Data Table compiler are shown below:

ASF! BOOT BERT CPEP DBGP DMAR DRTM ECDT EINJ ERST	(MADT)	Multiple APIC Description Table Alert Standard Format table Simple Boot Flag Table Boot Error Record Table Boot Graphics Resource Table Corrected Platform Error Polling table Debug Port table DMA Remapping table Dynamic Root of Trust for Measurement table Embedded Controller Boot Resources Table Error Injection table Error Record Serialization Table Fixed ACPI Description Table
FACS	(FADI)	Firmware ACPI Control Structure
FPDT		Firmware Performance Data Table
GTDT		Generic Timer Description Table
HEST		Hardware Error Source Table
HPET		High Precision Event Timer table
MPST		Memory Power State Table
IVRS		I/O Virtualization Reporting Structure
MCFG		PCI Memory Mapped Configuration table
MCHI		Management Controller Host Interface table
MSCT		Maximum System Characteristics Table
PCCT PMTT		Platform Communications Channel Table Platform Memory Topology Table
RASF		RAS Feature table
RSDP		Root System Description Pointer
RSDT		Root System Description Table
SBST		Smart Battery Specification Table
SLIC		Software Licensing Description Table
SLIT		System Locality Distance Information Table
SPCR		Serial Port Console Redirection table
SPMI		Server Platform Management Interface table
SRAT		System Resource Affinity Table
TCPA		Trusted Computing Platform Alliance table
UEFI		Uefi Boot Optimization Table
WAET		Windows ACPI Emulated devices Table
WDAT		Watchdog Action Table
WDDT		Watchdog Timer Description Table
WDRT		Watchdog Resource Table
ASDT		Extended System Description Table

These non-AML ACPI data tables can be "disassembled", meaning that they are formatted with the individual fields and data. While most ACPI tables found in the field are supported, there may exist a few additional ACPI tables that are not defined in the ACPI specification and are not supported by the disassembler (or compiler.)

5.2.1 Example Output

Example disassembly of an FADT. This example contains a revision 4 FADT, which contains both 32-bit and 64-bit addresses for the ACPI registers.

```
/*
 * Intel ACPI Component Architecture
 * AML Disassembler version 20100528
 *
 * Disassembly of FACP.aml, Thu Jun 17 13:18:03 2010
 *
 * ACPI Data Table [FACP]
```



```
Format: [HexOffset DecimalOffset ByteLength] FieldName : FieldValue
[000h 0000
                                  Signature : "FACP"
[004h 0004
                               Table Length: 000000F4
[008h 0008
            1]
                                   Revision: 04
009h 0009
                                   Checksum :
                                               9 F
00Ah 0010
                                               "INTEL"
                                     Oem ID :
[010h 0016
                               Oem Table ID :
                                               "EXAMPLE"
[018h 0024
                               Oem Revision: 00000002
            4]
                            Asl Compiler ID : "INTL"
[01Ch 0028
            4]
[020h 0032
                     Asl Compiler Revision: 20100528
[024h 0036
                               FACS Address: 78D22000
[028h 0040
            4]
                               DSDT Address: 71F61000
[02Ch 0044
                                      Model: 00
[02Dh 0045
                                 PM Profile: 04 (Enterprise Server)
[02Eh 0046
                              SCI Interrupt: 0009
[030h 0048
                           SMI Command Port: 000000B2
            41
                          ACPI Enable Value : A0
[034h 0052
            11
035h 0053
                         ACPI Disable Value : A1
            11
[036h 0054
            11
                            S4BIOS Command: 00
                            P-State Control :
[037h 0055
                                               0.0
            11
038h 0056
                   PM1A Event Block Address: 00000400
            41
03Ch 0060
                   PM1B Event Block Address :
                                               00000000
            41
[040h 0064
                 PM1A Control Block Address :
                                               00000404
            41
.
[044h 0068
                                               00000000
            41
                 PM1B Control Block Address :
[048h 0072
            41
                 PM2 Control Block Address: 00000450
[04Ch 0076
            41
                     PM Timer Block Address :
                                               00000408
[050h 0080
                         GPE0 Block Address :
            41
                                               00000420
[054h 0084
            4]
                         GPE1 Block Address: 00000000
[058h 0088
            1]
                     PM1 Event Block Length: 04
[059h 0089
            11
                   PM1 Control Block Length: 02
[05Ah 0090
            1]
                   PM2 Control Block Length: 01
[05Bh 0091
            1]
                      PM Timer Block Length: 04
                                             : 10
[05Ch 0092
                          GPE0 Block Length
[05Dh 0093
            1]
                          GPE1 Block Length: 00
[05Eh 0094
                           GPE1 Base Offset :
                              _CST Support :
[05Fh 0095
            1]
                                               0.0
060h 0096
                                 C2 Latency :
                                               0065
                                C3 Latency :
[062h 0098
                            CPU Cache Size :
[064h 0100
                                               0000
[066h 0102
            2]
                        Cache Flush Stride :
                        Duty Cycle Offset :
[068h 0104
069h 0105
            1 j
                          Duty Cycle Width: 00
06Ah 0106
                        RTC Day Alarm Index : 0D
            1]
                     RTC Month Alarm Index: 00
[06Bh 0107
            1]
[06Ch 0108
                          RTC Century Index :
           2]
              Boot Flags (decoded below) :
[06Dh 0109
              Legacy Devices Supported (V2)
                                               1
           8042 Present on ports 60/64 (V2)
                       VGA Not Present (V4)
                                               0
                    MSI Not Supported (V4)
               PCIe ASPM Not Supported (V4)
                                               0
[06Fh 0111
                                  Reserved
                     Flags (decoded below)
[070h 0112
                                               000004A5
          4 1
     WBINVD instruction is operational (V1)
             WBINVD flushes all caches (V1)
                                            : 0
                  All CPUs support C1 (V1)
                 C2 works on MP system (V1) :
           Control Method Power Button
                                        (V1)
           Control Method Sleep Button (V1)
      RTC wake not in fixed reg space
                                        (V1)
          RTC can wake system from S4
                                        (V1)
                       32-bit PM Timer
                                        (V1)
              Docking Supported (V1)
Reset Register Supported (V2)
                          Sealed Case
                                        (V3)
                   Headless - No Video
                                        (V3)
      Use native instr after SLP TYPx
                                        (V3)
             PCIEXP_WAK Bits Supported
                                        (V4)
                   Use Platform Timer
                                        (V4) : 0
              RTC STS valid on S4 wake
                                        (V4)
               Remote Power-on capable
                                       (V4)
                Use APIC Cluster Model
   Use APIC Physical Destination Mode (V4) : 0
```



iASL: ACPI Source Language Optimizing Compiler and Disassembler User Guide

```
[074h 0116 12]
[074h 0116 1]
[075h 0117
                                  Bit Width: 08
           1]
[076h 0118
           11
                                 Bit Offset : 00
in77h 0119
                              11
[078h 0120
           8]
[080h 0128
                      Value to cause reset : 06
[081h 0129
           31
                                  Reserved : 000000
                              FACS Address : 000000078D22000
[084h 0132
           81
[08Ch 0140
           81
                              DSDT Address : 000000071F61000
[094h 0148 12]
                           PM1A Event Block : <Generic Address Structure>
094h 0148
                                   Space ID : 01 (SystemIO)
[095h 0149
           1]
                                  Bit Width: 20
096h 0150
                                Bit Offset : 00
097h 0151
                              Access Width: 02
098h 0152
           8]
                                    Address : 0000000000000400
[0A0h 0160 12]
                          PM1B Event Block : <Generic Address Structure>
0A0h 0160
                                   Space ID : 01 (SystemIO)
OA1h 0161
                                  Bit Width: 00
           1]
[0A2h 0162
                                 Bit Offset : 00
[0A3h 0163
                              Access Width: 00
                                    Address : 0000000000000000
[0A4h 0164
           8]
[OACh 0172 12]
                        PM1A Control Block : <Generic Address Structure>
                                   Space ID: 01 (SystemIO)
[0ACh 0172
           11
                                Bit Width: 10
Bit Offset: 00
[OADh 0173
           11
0AEh 0174
           11
                              Access Width: 02
Address: 0000000000000404
0AFh 0175
           11
[0B0h 0176
           81
[0B8h 0184 12]
                        PM1B Control Block : <Generic Address Structure>
                                  Space ID: 01 (SystemIO)
Bit Width: 00
[0B8h 0184
           11
[0B9h 0185
           11
[OBAh 0186
                                 Bit Offset : 00
           1]
[0BBh 0187
                               Access Width: 00
                                    Address: 000000000000000
[OBCh 0188
           8]
[0C4h 0196 12]
                        PM2 Control Block : <Generic Address Structure>
[OC4h 0196
           1]
                                   Space ID: 01 (SystemIO)
[0C5h 0197
                                  Bit Width : 08
[0C6h 0198
                                 Bit Offset : 00
[OC7h 0199
           11
                              Access Width: 00
[0C8h 0200
           8]
                                    Address: 000000000000450
[ODOh 0208 12]
                             PM Timer Block : <Generic Address Structure>
[0D0h 0208 1]
                                  Space ID : 01 (SystemIO)
[0D1h 0209
                                  Bit Width: 20
[0D2h 0210
           1 j
                                Bit Offset : 00
[0D3h 0211
                              Access Width: 03
[0D4h 0212
                                   Address: 0000000000000408
[ODCh 0220 12]
                                GPEO Block : <Generic Address Structure>
[0DCh 0220
           1]
                                   Space ID : 01 (SystemIO)
                             Bit Width: 80
Bit Offset: 00
Access Width: 01
[ODDh 0221
           11
[ODEh 0222
[ODFh 0223
           1]
[OEOh 0224
                                    Address: 0000000000000420
           81
[OE8h 0232 12]
                                GPE1 Block : <Generic Address Structure>
                                   Space ID : 01 (SystemIO)
[0E8h 0232
           11
0E9h 0233
                                  Bit Width: 00
                               Bit Offset : 00
[OEAh 0234
           11
[0EBh 0235
                             Access Width : 00
Address : 0000000000000000
[OECh 0236
```



5.3 ACPI Table Template Generator

The Table Template Generator is used to create examples for each of the supported ACPI tables. It emits code in a format similar to the ACPI data table disassembler, and can compiled directly via the ACPI data table compiler.

These templates contain examples of each possible subtable as applicable to the particular table. The template can be used as a starting point for actual ACPI table development.

Use "iasl -T all" to generate a template for every supported table

Example Template file for ECDT:

```
* Intel ACPI Component Architecture
* iASL Compiler/Disassembler version 20100528
* Template for [ECDT] ACPI Table
* Format: [ByteLength] FieldName : HexFieldValue
[004]
                                Signature : "ECDT"
[004]
                             Table Length: 00000042
[001]
                                 Revision: 01
[001]
                                 Checksum : 2D
[006]
                                    Oem ID :
                                             "INTEL "
                                             "TEMPLATE"
[800]
                             Oem Table ID :
[004]
                             Oem Revision: 0000001
                          Asl Compiler ID : "INTL"
[004]
                   Asl Compiler Revision: 20100528
[012]
                 Command/Status Register : <Generic Address Structure>
                                  Space ID: 01 (SystemIO)
[001]
                                Bit Width: 08
                             Bit Offset : 00
Access Width : 00
Address : 0000000000000066
[001]
[001]
[800]
[012]
                            Data Register : <Generic Address Structure>
.
[001]
                                 Space ID : 01 (SystemIO)
                                Bit Width: 08
[0011
[0011
                               Bit Offset : 00
                             Access Width : 00
                                  Address: 0000000000000062
[800]
[004]
                                       UID : 00000000
                               GPE Number: 09
[001]
[001]
                                 Namepath:
```



6 Compiler/Disassembler Operation

The iASL compiler is a command line utility that is invoked to translate one or more ASL source files to corresponding AML binary files or the reverse. The syntax of the various command line options is identical across all platforms.

6.1 Command Line Invocation

The general command line syntax is as follows:

```
iasl [options] file1, file2, ... fileN
```

6.2 Wildcard Support

Wildcards are supported on all platforms.

On Windows, wildcard support is implemented within the compiler. For other platforms, it is expected that the shell or command line interpreter will automatically expand wildcards into the argy array that is passed to the compiler **main()**.



6.3 Command Line Options

All compiler options are specified using the single '-' (minus) prefix, regardless of the platform of operation. These options are summarized below, and described in detail after.

```
General:
  -@ <file>
                      Specify command file
                      Specify additional include directory
  -T <dir>
                      Specify path/filename prefix for all output files
  -p
      <prefix>
                      Display compiler version
Display compiler build date and time
  -v/d
  -770
                      Enable optimization comments
  -vs
                      Disable signon
Help:
  -h
                      This message
  -hc
                      Display operators allowed in constant expressions
  -hd
                       Info for obtaining and disassembling binary ACPI tables
  -hf
                      Display help for output filename generation
  -hr
                      Display ACPI reserved method names
                      Display currently supported ACPI table names
  -ht
Preprocessor:
                      Define symbol for preprocessor use
  -D <symbol>
  -1i
                      Create preprocessed output file (*.i)
  -P
                       Preprocess only and create preprocessor output file (*.i)
  -Pn
                      Disable preprocessor
Errors, Warnings, and Remarks:
                      Disable all errors/warnings/remarks
  -va
                      Report only errors (ignore warnings and remarks)
  -ve
  -vi
                      Less verbose errors and warnings for use with IDEs
  -vr
                      Disable remarks
  -vw <messageid>
                      Disable specific warning or remark
  -w < 1 | 2 | 3 > 0
                      Set warning reporting level
  -we
                      Report warnings as errors
AML Bytecode Generation (*.aml):
                      Disable all optimizations (compatibility mode)
  -of
                      Disable constant folding
                      Disable integer optimization to Zero/One/Ones
  -oi
  -on
                      Disable named reference string optimization
  -ot.
                      Disable typechecking
  -cr
                      Disable Resource Descriptor error checking
 -in
                      Ignore NoOp operators
  -r <revision>
                      Override table header Revision (1-255)
Listings:
                      Create mixed listing file (ASL source and AML) (*.1st)
  -lm
                      Create hardware summary map file (*.map)
  -ln
                      Create namespace file (*.nsp)
  -ls
                       Create combined source file (expanded includes) (*.src)
  -lx
                      Create cross-reference file (*.xrf)
Firmware Support - C Text Output:
                      Create hex AML table in C (*.hex)
  -sc
                      Create named hex AML arrays in C (*.c)
                      Create include file in C for -sc symbols (*.h)
  -ic
                      Create namespace AML offset table in C (*.offset.h)
  -so
Firmware Support - Assembler Text Output:
                      Create hex AML table in assembler (*.hex)
  -ta
                       Create named hex AML arrays in assembler (*.asm)
  -sa
                      Create include file in assembler for -sa symbols (*.inc)
  -ia
Firmware Support - ASL Text Output:
                      Create hex AML table in ASL (Buffer object) (*.hex)
Legacy-ASL to ASL+ Converter:
  -ca <file>
                      Convert legacy-ASL source file to new ASL+ file
                         (Original comments are passed through to ASL+ file)
Data Table Compiler:
                      Compile custom table that contains generic operators
  -G
```



iASL: ACPI Source Language Optimizing Compiler and Disassembler User Guide

```
-T <sig list>|ALL
                         Create ACPI table template/example files
  -T <count>
                         Emit DSDT and <count> SSDTs to same file
  -vt
                         Create verbose template files (full disassembly)
AML Disassembler:
  -d <f1 f2 ...>
                         Disassemble or decode binary ACPI tables to file (*.dsl)
                         (Optional, file type is automatically detected) Disassemble multiple tables from single namespace
  -da <f1 f2 ...>
                         Do not translate Buffers to Resource Templates
  -dc <f1 f2 ...>
                         Disassemble AML and immediately compile it
                            (Obtain DSDT from current system if no input file)
  -df
                         Force disassembler to assume table contains valid AML
                         Emit legacy ASL code only (no C-style operators)
Include ACPI table(s) for external symbol resolution
  -dl
  -e <f1 f2 ...>
  -fe <file>
                         Specify external symbol declaration file
  -in
                         Ignore NoOp opcodes
  -1
                         Disassemble to mixed ASL and AML code
  -vt
                         Dump binary table data in hex format within output file
Debug Options:
  -bc
                         Create converter debug file (*.cdb)
                         Create debug file (full output) (*.txt)
Create debug file (parse tree only) (*.txt)
  -bf
  -bs
  -bp <depth>
                         Prune ASL parse tree
  -bt <type>
                         Object type to be pruned from the parse tree
                         Ignore errors, force creation of AML output file(s) Set internal line buffer size (in Kbytes)
  -f
  -m <size>
                         Parse only, no output generation
  -n
  -oc
                         Display compile times and statistics
                         Set debug level for trace output
  -x <level>
                         Do not insert new compiler ID for DataTables
  -7.
```

6.3.1 General Options

-VS

These options affect the compiler globally.

-@<file> Read additional command line options from a command file. The format of this text file is one complete option per line. -I<dir> Specify an additional directory for include files. The directory that contains the source ASL file is searched first. Then, any additional directories specified via this option are searched. This option may be invoked an unlimited number of times. Directories are searched in the order they appear on the command line. -pprefix> Specify the filename prefix used for all output files, including the .AML file. (This option overrides the output filename specified in the DefinitionBlock of the ASL.) Display compiler version in the format <version number>-
build bit width> -v Where: Version number is in the format YYYYMMDD Build bit width is either 32 or 64 and represents the bit width used to generate the compiler. Display the compiler build date and time. -vd Enable optimization comments in the listing file. A remark/comment is made -vo

wherever an optimization has been performed.

Disable the compiler signon.



6.3.2 Help

-h Help screen
 -hc Display a complete list of all ASL operators that are allowed in constant expressions that can be evaluated at compile time. (This is a list of the Type 3, 4, and 5 operators.)
 -hd An info help screen describing the toolchain to obtain and disassemble AML tables.
 -hf Display help for AML output file name generation.
 -hr Display a list of the ACPI predefined names (reserved names.)
 -ht Display a list of all supported ACPI tables, both AML and data table.

6.3.3 Preprocessor

-vi

These options affect the integrated preprocessor.

-D <symbol> Define *symbol* for use by the preprocessor.

-li Save the preprocessor output file (*.i) This file contains the output of the preprocessor and is used as input to the main compiler.

-P Preprocess only. Create the preprocessor output file (*.i), but do not invoke the main compiler.

-Pn Disable the preprocessor completely. The input source file is passed directly to the main compiler.

6.3.4 Errors, Warnings, and Remarks

These options affect the output of errors and warnings.

-va Disable all errors/warnings/remarks. The compiler signon and compilation summary information are the only messages.

-ve Report errors only. This option ignores warnings and remarks, and is useful for recompiling disassembled ASL code to quickly determine the actual errors in the

Provide less verbose errors and warnings in the format required by the MS VC++ environment. This allows the automatic mapping of errors and warnings to the line of ASL source code that caused the message.

-vr Disable all remark messages.

-vw <id>Disable a specific warning or remark. The <id> is emitted with the message.

-w<1|2|3> Set the warning reporting level.

-we Report all warnings as errors.



6.3.5 AML Bytecode Generation

These options affect the actual AML code that is generated by the compiler.

- -oa Disable all optimizations.
- -of Disable the constant folding feature.
- -oi Disable integer optimizations to the Zero/One/Ones AML opcodes.
- -on Disable named reference string optimizations.
- -ot Disable compiler typechecking.
- -cr Disable Resource Descriptor error checking.
- -in Ignore ASL NoOp operators during compilation. –in. Ignorethe NoOp operator within the ASL source code. Often, the NoOp operator is used as padding for packages that are changed dynamically by the BIOS. When disassembled and recompiled, these NoOps will cause syntax errors. This option causes the compiler to ignore all NoOp statements.
- -r<Rev> Set the revision number of the table header, overriding the existing revision.

6.3.6 Listings

These options control the listings that are produced by the compiler (as the result of the compilation of an ASL file)

- -1 Create a listing file with the extension .LST. This file contains intermixed ASL source code and AML byte code so that the AML corresponding to each ASL statement can be examined.
- -lm Create a mapping file with a map of the GPIO/I2C/SPI/UART hardware connections and the extension .MAP
- -ln Create a namespace file with a dump of the ACPI namespace and the extension .NSP
- -ls Create a combined source file with the extension .SRC. This file combines all include files into a single, large source file.
- -lx Create a cross-reference file declared namespace objects with all references to each object (*.XRF)

6.3.7 Firmware Support – C Text Output

These options create files that contain the AML in hex format, with a unique label for each line of the original ASL code. This allows the BIOS to easily dynamically access/modify the ACPI table.

- -tc Create a hex table file with the extension .HEX. This file contains raw AML byte data in hex table format suitable for inclusion into a C file.
- -sc Create AML in a C source code file with the extension .C. This option creates a file with a unique label on the AML code for each line of ASL code.



- -ic Create a C header file (.H) that contains external declarations for the symbols produced by the –sc option above.
- -so This option creates a table of offsets within the output AML table/file for use by the BIOS in order to implement run-time table modification.

6.3.8 Firmware Support – Assembler Text Output

These options create files that contain external declarations for the symbols created by the options in the previous section.

- -ta Create a hex table file with the extension .HEX. This file contains raw AML byte data in hex table format suitable for inclusion into an ASM file.
- -sa Create AML in an x86 assembly source code file with the extension .ASM. This option creates a file with a unique label on the AML code for each line of ASL code.
- -ia Create an ASM include file (.INC) that contains external declarations for the symbols produced by the –sa option above.

6.3.9 Firmware Support – ASL Text Output

These options create files that contain the AML code in hex format, in a single array.

-ts Create a hex table file with the extension .HEX. This file contains raw AML byte data in an ASL Buffer object format suitable for inclusion into a ASL file.

6.3.10 Legacy-ASL to ASL+ Converter

-ca <file> Converts a legacy ASL source code file to the ASL+ equivalent. Comments in the original ASL source code are passed through to the new ASL+ file. This feature greatly simplifies the ASL-to-ASL+ conversion process.

6.3.11 Data Table Compiler

- -G Compile a custom table containing "generic" operators. The table is assumed to contain a standard ACPI table header at the start.
- -T <Sig> Create an ACPI Data Table template file. Use "ALL" for the signature to create templates for all ACPI tables known by iASL.
- -T <Count> Create a DSDT and multiple SSDTs in a single file. All elements of ACPICA support multiple definition blocks in the input and output files.
- -vt Create verbose template file(s). This option creates the template file(s) with the full output of the disassembler, include file offsets and summary raw data.



6.3.12 AML Disassembler

These options are used to invoke and control the behavior of the AML disassembler.

- -d <f1 f2...> Disassemble or decode a binary ACPI to a file (.DSL). Tables that contain AML code are disassembled back to ASL code. Tables that do not contain AML code are decoded and displayed with a description of each field within the table. Wildcards are supported.
- -da <f1 f2...> Disassemble All. Load all files into a single common namespace, then disassemble each. Similar to –e option, but disassembles all of the input files. Convenient for disassembling all AML files for a given machine (DSDT plus all SSDTs.)
- -db During disassembly, do not disassemble ResourceTemplates. Instead, leave them as disassembled Buffer objects (hex output).
- -dc <f1 f2...> Disassemble a binary AML file and immediately compile it.
- -df Force the disassembler to assume that the input table contains valid AML. Useful for tables that have a signature other than DSDT or SSDT
- Emit legacy AML code only. No ASL+ symbolic operators and expressions will be emitted.
- -e <f1 f2...> Include these extra binary AML tables to assist with external symbol resolution. This option is very useful when attempting to disassemble a table that contains cross-table control method invocations. In these cases, it is difficult or impossible to properly disassemble the method invocation without having the definition of the method present (the important missing data is the number of arguments). Wildcards are supported.
- -fe <file> Import an external declaration file that defines the external control methods and their required argument counts. This assists the disassembler in producing correct ASL code. This is a workaround for a limitation of AML code where the disassembler often cannot determine the number of arguments required for an external control method and generates incorrect ASL code. Can be used in conjunction with the –e option.
- -in Ignore NoOp opcodes (0xA3) within the AML code being disassembled. Often, the NoOp opcode is used as padding for packages that are changed dynamically by the BIOS. When disassembled and recompiled, these NoOps will cause syntax errors. This option causes the disassembler to ignore all NoOp opcodes.
- -l Disassemble to mixed ASL and corresponding AML.
- -vt Dump the full binary table data in hex format within the output file.

6.3.13 Compiler Debug Options

These options are typically only used to debug the compiler/disassembler itself.



-bc	For code converter, create a debug file (*.cdb)
-bf	Generate a full debug output file with parser state tracing and parse tree dump. This option can create large amounts of data. (*.txt)
-bs	Generate a debug output file that includes only a parse tree dump (*.txt)
-bp <depth></depth>	Prune <depth> levels from the ASL parse tree. Serious ASL debugging only, used to remove ASL code block in order to locate problem code.</depth>
-bt <type></type>	Object types to be removed from the ASL parse tree. Default is Device.
-f	Ignore errors, force creation of AML output file(s). Use this option with caution.
-m <size></size>	Set the initial internal line buffer size (in Kbytes). The buffer is automatically expanded as necessary, however.
-n	Only parse the ASL file, do not generate an AML output file.
-oc	Display compile times and miscellaneous statistics.
-x <level></level>	Set the ACPICA debug level for trace output.
-Z	For Data Table compilation, do not insert the compiler ID, simply pass through the ID in the original Data Table source code.

6.4 Compiler Output Examples

6.4.1 Input ASL

Example input ASL that is used for the output examples below.

```
DefinitionBlock ("", "DSDT", 2, "Intel", "EXAMPLE", 1)
{
   Name (BSTP, Package() {0,1,2,3})

   Method (_BST)
   {
      Store (BSTP, Debug)
      Return (BSTP)
   }
}
```



6.4.2 Output of -tc (make C hex table) Option

This is the output of the –tc option. The entire table is emitted in a single C array.

```
* Intel ACPI Component Architecture
 * ASL Optimizing Compiler version 20100331 [Mar 31 2010]
* Copyright (c) 2000 - 2010 Intel Corporation
  * Supports ACPI Specification Revision 4.0
  * Compilation of "dsdt.asl" - Tue Apr 27 14:20:41 2010
 * C source code output
   AML code block contains 0x45 bytes
 * /
unsigned char AmlCode[] =
                                                                    /* 00000000
                                                                                          "DSDTE..." */
"..Intel." */
     \begin{array}{l} 0x44,0x53,0x44,0x54,0x45,0x00,0x00,0x00,\\ 0x02,0x\text{ED},0x49,0x6\text{E},0x74,0x65,0x6\text{C},0x00, \end{array}
                                                                    /* 00000008
                                                                    /* 00000010
                                                                                          "EXAMPLE." */
     0x45,0x58,0x41,0x4D,0x50,0x4C,0x45,0x00,
0x01,0x00,0x00,0x00,0x49,0x4E,0x54,0x4C,
                                                                                          "....INTL" */
"1...BST" */
                                                                    /* 00000018
/* 00000020
      0x31,0x03,0x10,0x20,0x08,0x42,0x53,0x54,
                                                                                         "P....." */
"....BST" */
".pBSTP[1" */
                                                                   /* 00000028
/* 00000030
      0x50,0x12,0x08,0x04,0x00,0x01,0x0A,0x02,
     0x0A,0x03,0x14,0x12,0x5F,0x42,0x53,0x54,
0x00,0x70,0x42,0x53,0x54,0x50,0x5B,0x31,
                                                                    /* 00000038
                                                                                          ".BSTP"
                                                                    /* 00000040
      0xA4, 0x42, 0x53, 0x54, 0x50
```



6.4.3 Output of -sc (make C source) Option

This is the output of the –sc option. The table is emitted in multiple C arrays, approximatly one array per "block" of ASL code. For example, one array is emitted per control method.

```
Intel ACPI Component Architecture
* ASL Optimizing Compiler version 20090730 [Aug 14 2009]

* Copyright (C) 2000 - 2009 Intel Corporation

* Supports ACPI Specification Revision 4.0
* Compilation of "dsdt.asl" - Fri Aug 14 14:59:46 2009
*/
            2....DefinitionBlock ("", "DSDT", 2, "Intel", "EXAMPLE", 1)
    * /
   unsigned char
                    DSDT EXAMPLE Header [] =
       "..Intel." */
                                                                   "EXAMPLE." */
                                                                   "....INTL" */
       0x30,0x07,0x09,0x20,
                                                    /* 0000001C
   };
            3....{
                      Name (BSTP, Package() {0,1,2,3})
            4....
                  DSDT EXAMPLE BSTP [] =
   unsigned char
       0x08, 0x42, 0x53, 0x54, 0x50,
                                                   /* 00000021
                                                                   ".BSTP" */
       0x12,0x08,0x04,0x00,0x01,0x0A,0x02,0x0A, /* 00000029
                                                   /* 0000002A
       0 \times 0.3.
   };
            5....
             6....
                      Method (BST)
    * /
   unsigned char
                     DSDT EXAMPLE BST [] =
   {
                                                                   ".. BST." */
       0x14,0x12,0x5F,0x42,0x53,0x54,0x00,
                                                 /* 00000031
                          Store (BSTP, Debug)
       0x70,0x42,0x53,0x54,0x50,0x5B,0x31,
                                                   /* 00000038
                                                                   "pBSTP[1" */
            9....
                          Return (BSTP)
       0xA4,0x42,0x53,0x54,0x50,
                                                   /* 0000003D
                                                                   ".BSTP" */
           10....
           11....}
           12....
   };
```



6.4.4 Output of -ic (make include file) Option

This is the output of the –ic option. It creates external declarations for all of the arrays created by the –sc option above.

6.4.5 Output of –I (Listing) Option

This is a standard listing file with intermixed ASL and AML code.

```
Intel ACPI Component Architecture
ASL Optimizing Compiler version 20090730 [Aug 14 2009]
Copyright (C) 2000 - 2009 Intel Corporation
Supports ACPI Specification Revision 4.0
Compilation of "dsdt.asl" - Fri Aug 14 15:08:30 2009
        2....DefinitionBlock ("", "DSDT", 2, "Intel", "EXAMPLE", 1)
00000000....44 53 44 54 45 00 00 00 000000008....02 F1 49 6E 74 65 6C 00
                                               "DSDTE..."
                                                "..Intel."
00000010....45 58 41 4D 50 4C 45 00
                                                "EXAMPLE."
                                               "....INTL"
00000018....01 00 00 00 49 4E 54 4C
00000020....30 07 09 20 ......
        4....
                 Name (BSTP, Package() {0,1,2,3})
[****iasl****]
dsdt.asl 4:
                       Name (BSTP, Package() {0,1,2,3})
Optimize 6033 -
                                                     Integer optimized to single-byte AML
opcode (Zero)
 [****iasl****]
dsdt.asl 4:
                       Name (BSTP, Package() {0,1,2,3})
Optimize 6033 -
                                                      ^ Integer optimized to single-byte AML
opcode (One)
00000024...08 42 53 54 50 ......
00000029...12 08 04 00 01 0A 02 0A
00000031...03 .................
                                                ".BSTP"
                 Method ( BST)
        6....
00000032....14 12 5F 42 53 54 00 ...
                                               ".. BST."
                       Store (BSTP, Debug)
00000039....70 42 53 54 50 5B 31 ...
                                               "pBSTP[1"
        9....
                       Return (BSTP)
```



```
00000040...A4 42 53 54 50 ...... ".BSTP"

10....
11....
12....

Summary of errors and warnings

ASL Optimizing Compiler version 20090730 [Aug 14 2009]

ASL Input: dsdt.asl - 13 lines, 178 bytes, 4 keywords

AML Output: dsdt.aml - 69 bytes, 2 named objects, 2 executable opcodes

Compilation complete. 0 Errors, 0 Warnings, 0 Remarks, 2 Optimizations
```

6.4.6 Output of -Im (Hardware Mapfile) Option

```
Intel ACPI Component Architecture
ASL Optimizing Compiler version 20140828-32 [Sep 19 2014]
Copyright (c) 2000 - 2014 Intel Corporation
Compilation of "dsdt.dsl" - Fri Sep 19 09:43:52 2014
Resource Descriptor Connectivity Map
GPIO Controller: INT33FC \_SB.GPO0
                                                            // Intel Baytrail GPIO Controller
                                         Dest _HID Destination
Pin
     Type
               Direction
                           Polarity
0000 GpioInt -Interrupt- ActiveBoth INTCFD9
                                                    \ SB .
0000 GpioInt -Interrupt- ActiveBoth INTCFD9 0001 GpioInt -Interrupt- ActiveBoth INTCFD9
                                                    \_SB_.TBAD
                                                    \_SB_.TBAD
\_SB_.GPO0.CCU2
0002 GpioIo OutputOnly
                                          -Field-
0003 GpioIo OutputOnly
                                         -Field-
                                                    \_SB_.GPO0.CCU3
0026 Gpiolo InputOnly 80860F14
0026 GpioInt -Interrupt- ActiveBoth 80860F14
                                                    \_SB_.SDHC
                                                    \_SB_.SDHC
0028 GpioIo OutputOnly
                                        80860F14
                                                    \_SB_.SDHC
0029 GpioIo OutputOnly
0036 GpioIo OutputOnly
                                        80860F14
                                                    \_SB_.SDHC
                                         -No HID-
                                                    \ SB .PCIO.OTG1
0041 GpioIo OutputOnly
                                        10EC5640
                                                    \_SB_.I2C2.RTEK
005F GpioIo OutputOnly
                                          -Field-
                                                    \_SB_.GPO0.TCON
0060 GpioInt -Interrupt- ActiveBoth INTCFD9 0064 GpioIo OutputOnly MCD0001
                                                    \_SB_.TBAD
                                                    \MDM
                                         MCD0001
I2C Controller: 80860F41 \ SB.I2C2
                                                            // Intel Baytrail I2C Host Controller
Type Address
                           Dest HID Destination
                Speed
                           INT33BE \_SB_.I2C2.CAM1
I2C
       0010
               00061A80
                                                                      // Camera Sensor OV5693
I2C
       001C
               00061A80
                           10EC5640
                                       \_SB_.I2C2.RTEK
                                                                      // Realtek I2S Audio Codec
                                                                      // Camera Sensor MT9M114
T2C
       0048
               00061A80
                            INT33F0
                                       \ SB .I2C2.CAMB
SPI Controller: 80860F0E \ SB.SPI1
                                                            // Intel SPI Controller
Type Address Speed
                           Dest HID Destination
      0001
            007A1200
                         AUTH2750 \ SB .SPI1.FPNT
                                                                      // AuthenTec AES2750
UART Controller: 80860F0A \ SB.URT1
                                                           // Intel Atom UART Controller
Type Address
                Speed
                           Dest HID Destination
      0000
               0001C200
                            UTK0001
                                       \ SB .URT1.UART
                           OBDA8723 \_SB_.URT1.BTH1
             0001C200
HART
     0000
```



6.4.7 Output of –In (Namespace Listing) Option

This is a namespace listing file.

```
Intel ACPI Component Architecture
ASL Optimizing Compiler version 20090730 [Aug 14 2009]
Copyright (C) 2000 - 2009 Intel Corporation
Supports ACPI Specification Revision 4.0
Compilation of "dsdt.asl" - Fri Aug 14 15:08:30 2009
Contents of ACPI Namespace
                      Name - Type
Count Depth
          [1]
                        GPE - Scope
                      _PR_ - Scope
_SB_ - Device
_SI_ - Scope
_TZ_ - Thermal
     2
          [1]
     3
          [1]
     4
         [1]
     5
          [1]
                      _REV - Integer
         [1]
                      _OS_ - String
_GL_ - Mutex
     8
         [1]
                       OSI - Method
     9
                      BSTP - Package
BST - Method
    10
         [1]
                                                    [Initial Length 0x04 elements]
                                                    [Code Length
                                                                            0x0011 bytes]
Namespace pathnames
  GPE
`_
\_PR_
 _SB_
`_sı_
  TZ
 REV
  OS
  GL
 OSI
\BSTP
\ BST
```

6.5 Using the Disassembler

6.5.1 Resolving External Control Methods

Once compiled, AML code does not contain specific information for the number of arguments that a control method requires. This limitation means that the disassembler often cannot determine the number of arguments to parse for externally-defined control methods. The end result of this can be incorrectly generated ASL code that will not compile.

The iASL disassembler provides two mechanisms to workaround this problem:

- The –e option allows additional AML tables (typically SSDTs) to be specified in order to resolve control methods.
- 2) The –fe option allows an external declaration file to be imported into the disassembly. This file contains the definitions (with argument counts) for the external control methods.

In the example that follows, we show the disassembly of a DSDT that has an associated SSDT. The original ASL code is shown below:

```
DefinitionBlock ("dsdt.aml", "DSDT", 2, "Intel", "Template", 0x00000001)
{
```



```
External (EXTS, MethodObj)
External (MTH1, MethodObj)

Method (MAIN, 0, NotSerialized)
{
     MTH1 (1, 2, 3, 4)
     EXTS (1, 2, 3)
     Return (Zero)
}

DefinitionBlock ("ssdt.aml", "SSDT", 2, "Intel", "Template", 0x00000001)
{
     Method (EXTS, 3, NotSerialized)
     {
          Return (Zero)
     }
}
```

Note that the DSDT invokes two external control methods. MTH1 has 4 arguments and EXTS has 3 arguments. EXTS is defined in the SSDT, but we don't know where MTH1 is defined.

6.5.1.1 Standard Disassembly

In this example, we attempt a simple disassembly of the DSDT. Note that the disassembler cannot resolve the MTH1 and EXTS methods correctly and issues a warning.

iasl -d dsdt.aml

```
DefinitionBlock ("dsdt.aml", "DSDT", 2, "Intel", "Template", 0x00000001)
    * iASL Warning: There were 2 external control methods found during
    * disassembly, but additional ACPI tables to resolve these externals
    * were not specified. This resulting disassembler output file may not
    ^{\star} compile because the disassembler did not know how many arguments
    ^{\star} to assign to these methods. To specify the tables needed to resolve
    ^{\star} external control method references, use the one of the following
    * example iASL invocations:
           iasl -e <ssdt1.aml ssdt2.aml...> -d <dsdt.aml>
           iasl -e <dsdt.aml ssdt2.aml...> -d <ssdt1.aml>
    External (EXTS, MethodObj)
                                  // Warning: Unresolved Method, guessing 3
arguments (may be incorrect, see warning above)
    External (MTH1, MethodObj) // Warning: Unresolved Method, guessing 7
arguments (may be incorrect, see warning above)
    Method (MAIN, 0, NotSerialized)
       MTH1 (One, 0x02, 0x03, 0x04, EXTS (One, 0x02, 0x03), Return (
            Zero))
    }
```

Both the invocation of MTH1 and EXTS have been disassembled incorrectly, because the disassembler does not know the proper number of arguments to parse for either one.



6.5.1.2 Disassembly with -e option

In this example, we attempt to use the —e option to include the SSDT AML file into the disassembly. The disassembler finds the method EXTS and disassembles it correctly. However, the MTH1 method is still unresolved and is not disassembled correctly. An appropriate warning is issued.

iasl -e ssdt.aml-d dsdt.aml

The number of arguments for method MTH1 is still incorrect as it was not found in the SSDT.

6.5.1.3 Disassembly with both –e and –fe options

In this example, we will attempt to use the –fe option to fully resolve all external control methods. First, we create a file named "external.asl" that contains a single line as below:

```
External (MTH1, MethodObj, 4)
```

Note: To generate this file, simply copy the list of unresolved externals from the disassembler output, and add the number of arguments to the end of the External() statement for each method.

Now, we will invoke the disassembler using the –fe option and specifying "external.asl" as the external declaration import file:

```
iasl -e ssdt.aml -fe external.asl -d dsdt.aml
```

Note that now, all control methods have been resolved and the correct number of arguments for each are known. The DSDT is now disassembled correctly back to the original ASL code:



6.6 Integration Into MS VC++ Environment

This section contains instructions for integrating the iASL compiler into MS VC++ 6.0 development environment.

6.6.1 Integration as a Custom Tool

This procedure adds the iASL compiler as a custom tool that can be used to compile ASL source files. The output is sent to the VC output window.

- a) Select Tools->Customize.
- b) Select the "Tools" tab.
- c) Scroll down to the bottom of the "Menu Contents" window. There you will see an empty rectangle. Click in the rectangle to enter a name for this tool.
- d) Type "iASL Compiler" in the box and hit enter. You can now edit the other fields for this new custom tool.
- e) Enter the following into the fields:

```
C:\Acpi\iasl.exe

Arguments:
-e "$(FilePath)"

Initial Directory:
"$(FileDir)"

Use Output Window:
< Check this option>
```

[&]quot;Command" must be the path to wherever you copied the compiler.

[&]quot;-e" instructs the compiler to produce messages appropriate for VC.



iASL: ACPI Source Language Optimizing Compiler and Disassembler User Guide

Quotes around FilePath and FileDir enable spaces in filenames.

f) Select "Close".

These steps will add the compiler to the tools menu as a custom tool. By enabling "Use Output Window", you can click on error messages in the output window and the source file and source line will be automatically displayed by VC. Also, you can use F4 to step through the messages and the corresponding source line(s).

6.6.2 Integration into a Project Build

The compiler can be integrated into a project build by using it in the "custom build" step of the project generation. The commands and arguments should be similar to those described above.



7 Generating iASL from Source Code

Generation of the ASL compiler from source code requires these items:

7.1 Required Tools

The flex (or Lex) lexical analyzer generator

The Bison (Yacc replacement) (or Yacc itself) parser generator

An ANSI C compiler

7.2 Required Source Code

There are three major source code components that are required to generate the compiler

The iASL compiler source

The ACPICA Subsystem source. In particular, the Namespace Manager component is used to create an internal ACPI namespace and symbol table.), and the AML Interpreter is used to evaluate constant expressions.

The Common source for all ACPI components

ACPICA and iASL source code is available at https://www.acpica.org/downloads/

iASL Windows binary is available at https://www.acpica.org/downloads/binary_tools.php

The source files appear in these directories by default:

Compiler Source: Acpica/Source/Compiler

Common Source: Acpica/Source//Common

Subsystem Source: Acpica/Source/Components/



